












## **Cut and Paste Phonics BOOK 2**





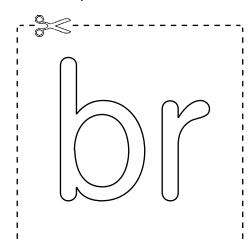


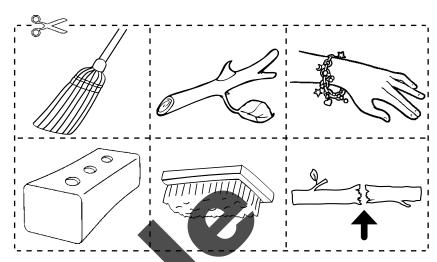


By Debra Hawthorne

#### The **br** Blend

- 1. out the pictures and the blend "br". The pictures around the blend "br" and label each picture.
- 2. and the "Look, Say, Cover, Write and Check" into your workbook.
- **3.** Write out each "br" word three times.
- 4. Complete the Find-A-Word Puzzle.





## Look, Say, Cover, Write and Check

broom

branch

brush

brick

brother

bracelet

brake

## Find-A-Word Puzzle

1	b	<b>+</b>	a	n	С	h	W	r	h	b
		۵	r	a	С	Φ		Φ	+	r
	U	U	b	r	0	0	m	>	n	:
	S	+	d	Φ	0	р	g	f	J	С
	h	r	m	+	У	J	f	×	0	k
	С	g	b	r	0	†	h	е	r	е

broom brick
branch brother
brush bracelet

### The **br** Blend

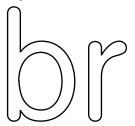




Fill in the missing parts. and the pages together to create

a mini book. Sour mini book to a friend.

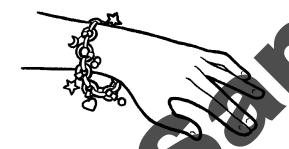
# My Mini




Book

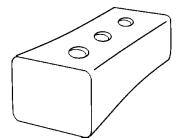


br





ush




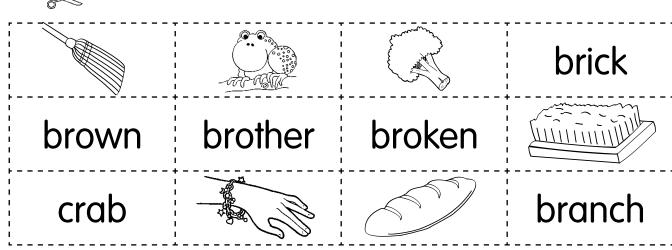
ick



### The **br** Blend

and full the pictures and words onto the house that begin with "br". Not all of the words and pictures begin with "br". With the pictures and the house.









### The **dr** Blend

- 1. out the pictures and the blend "dr". The pictures around the blend "dr" and label each picture.
- 2. and from the "Look, Say, Cover, Write and Check" into your workbook.
- **3.** Write out each word three times.
- 4. Unjumble the "dr" words.





## Look, Say, Cover, Write and Check

drink

drive

dream

dragon

dragonfly

drain

dress

Jumbled	Unjumbled					
Words	Words					
dnkri						
drvei						
damre						
drnago						
drflyagon						
dinra						
essdr						



### The **dr** Blend

Fill in the missing parts. Trace over the "dr" words.



the pages together to create a flip book.

