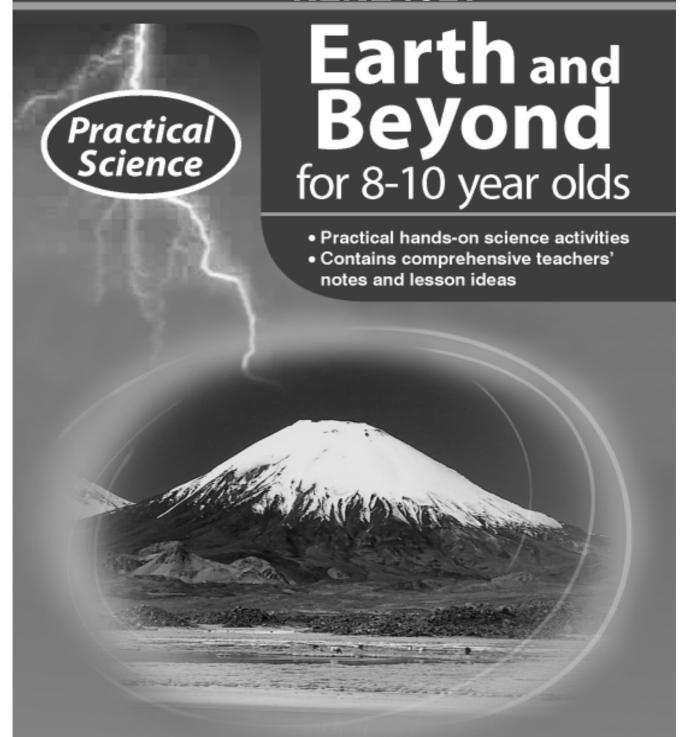


Ebook Code: RENZ4029





Written by Kevin Rigg. Illustrated by Terry Allen. Design & Typesetting by Shay Howard.
Published by Ready-Ed Publications (2007)

© Ready-Ed Publications - 2007. P.O. Box 276 Greenwood Perth W.A. 6024

Email: info@readyed.com.au Website: www.readyed.com.au

COPYRIGHT NOTICE

Permission is granted for the purchaser to photocopy sufficient copies for non-commercial educational purposes. However, this permission is not transferable and applies only to the purchasing individual or institution.

ISBN 1863976752

Teachers' Notes	page 4
Presentation Ideas	page 5
Curriculum Links	page 6
Lesson 1: Our Sun	
Teachers' Notes	page 8
Activity	page 9
Lesson 2: The Moon	
Teachers' Notes	page 10
Activity	page 11
Lesson 3: Eclipses	
Teachers' Notes	page 12
Activity	page 13
Lesson 4: Weather Instruments	
Teachers' Notes	page 14
Activity	page 15
Activity	page 16
Arrow Template	page 17
Lesson 5: Collecting Weather Data	
Teachers' Notes	page 18
Activity	page 19
Activity (Weather Log)	page 20
Lesson 6: Looking into Weather	
Teachers' Notes	page 21
Activity	page 22
Lesson 7: The Sun's Path (1)	
Teachers' Notes	page 23
Activity	page 24
Lesson 8: The Sun's Path (2)	
Teachers' Notes	page 25
Activity	page 26
Аполиото	07
Answers	page 27



Teachers' Notes

This book contains a package of photocopiable worksheets designed to be used to cover the Science learning area of "*Earth and Beyond*" with 8-10 year old students.

At this level the students' focus is on the wider world and how physical processes impact upon their local environment. Skills developed in this book include the drawing of diagrams and collecting and presenting data.

Specific activities include examining how the sun, moon and the earth interact, collecting and analysing weather phenomena, constructing weather recording devices, and understanding the sun's path.

Each lesson has the potential to:

- extend into more than one lesson by having separate parts to the lesson sheet. Some sections of a lesson may need planning on other paper before final copies are transferred to the lesson sheet. Some lessons may be too long for one lesson and could be completed at another time.
- expand into other curriculum areas using a similar theme. There are ideas for crosscurricular integration with other learning areas. Sometimes a whole day's work could be planned around one lesson sheet.

Science Materials and Equipment

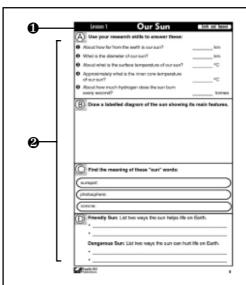
The equipment needed has been kept to a minimum to facilitate ease of planning. It is readily available in schools or is easily acquired.

All lesson sheets are outcome linked to the various curriculum documents (see page 6). Answers are provided where necessary (see page 27).

Other books in the Practical Science series:


- Energy and Change
- Life and Living
- Natural and Processed Materials
- Working Scientifically

Lesson Sheets Layout



STUDENT LESSON SHEET

- Lesson title
- Student learning activities



TEACHERS' NOTES INCLUDE:

(FOR EACH LESSON)

- Outcome links;
- Required materials;
- Lesson plan ideas including extension ideas and teaching tips;
- Cross-curricular/integration ideas.



Our Sun

Learning Outcome:

• Illustrates patterns of change observable on Earth caused by the relationship between the sun, Earth and the moon.

Materials:

- research materials (e.g. library books, Internet)
- model or poster of the sun (optional)
- large art paper
- magazines for cut-outs and drawing resources

Lesson Ideas:

- Discuss the sun and how it affects our life.
- Children research the answers to the questions on the worksheet using the library and/or Internet resources. Some online starting points could be:
 - > seds.lpl.arizona.edu/nineplanets/nineplanets/sol.html
 - www.nineplanets.org/sol.html
 - www.uwgb.edu/dutchs/planets/sun.htm
- Children can prepare a project on the sun using information from the worksheet and any other information they wish to use. Internet print-outs, magazine cut-outs and drawn pictures with labels can be used to illustrate their work.

Integration Ideas:

English (Writing): Make a list of "sun" words for word study activities.

English (Speaking and Listening): Students present talks on the sun using the projects and notes as a guide.

Health: Have a "Sun Safe" lesson.

The Arts: Craft – Make models of the sun using papier-mâché.



	Lesson 1 Our Sun	Earth and Beyond
A	Use your research skills to answer these	:
0	About how far from Earth is our sun?	km
2	What is the diameter of our sun?	km
8	About what is the surface temperature of our sun	?°C
4	Approximately what is the inner core temperature of our sun?	°C
6	About how much hydrogen does the sun burn every second?	tonnes
Draw a labelled diagram of the sun showing its main features.		
	Find the meaning of these "sun" words:	
sunspot:		
photosphere:		
corona:		
C	Friendly Sun: List two ways the sun helps l Dangerous Sun: List two ways the sun can	
	•	