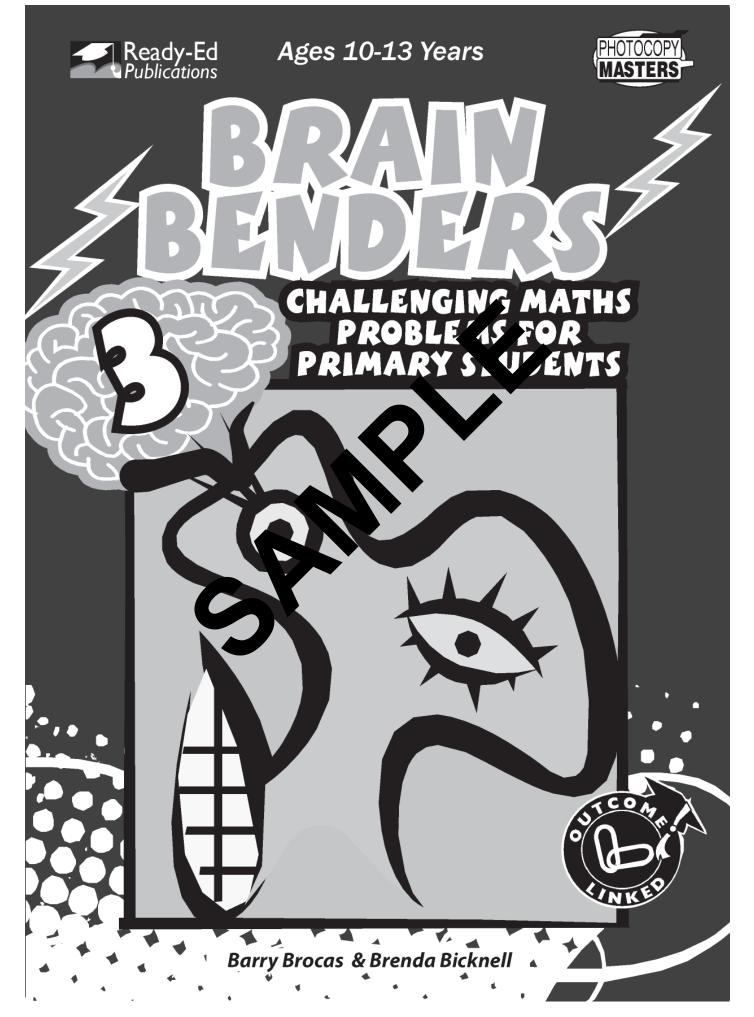
Ebook Code: RENZ0072



Contents

Upside Down Triangle	6	Brain Busters	
Answer	7		
		Ding Dong Bells	32
Playing Cards	8	Answer	33
Answer	9		
		Counters on an Array	34
Matching Ages	10	Answer	35
Answer	11		
		Room for A. O.	36
A Line of Stones	12	Answer	37
Answer	13		
		Disho st Shorkeeper?	38
The Broken Vase	14	75W	39
Answer	15	Dil Dil	4.0
		e Bike Ride	40
Twelve Counters	16	nswer	41
Answer		Missis Darks 2	40
		Which Path?	42
River Crossing	2	Answer	43
Answer	1	Ellio and Edgar	44
		Ellie and Edgar <i>Answer</i>	44
The Prisoners' Hats	22	Aliswei	45
Answer	23	Dunin Tangara	
		Brain Teasers Just a Symbol	47
The Broken Window	24	What is it?	47
Answer	25	Adding Weight	47
		Cakes	47
Friends, Houses, Pets and Drinks	26	D. vil. L. L. L.	4.0
Answer	27	Bottle and Cork The Indians	48 48
		My Pets	48
Going Out or Staying Home	28	A Weighty Problem	48
Answer	29		
		Cigarette Poison	49
		Square Numbers Gold	49 49
		What Day is it?	49
			.,
		Pesky Possums	50
		My Medicine	50
		Tim's Truck Coloured Socks	50 50
		Colonied 30CKS	50
		Answers	51



Teachers' Notes

What is this book about?

This book contains thirty-four photocopiable mathematical problems. The problems have been written and presented to suit a range of abilities and ways of thinking and learning in upper primary school. Problem solving is an important part of the mathematics curriculum and this book has been designed to help students become familiar with, and put into practice, a range of problem solving techniques. The strategies which this book encourages students to use and develop are: guess and check, looking for patterns, drawing pictures and modelling objects, listing and eliminating possibilities, filling in grids, using timelines and making assumptions and estimates and judging the reasonableness of them. The problems are also designed to highlight the importance of reading mathematical language carefully.

Why have we written this book?

We have both been primary school teachers and are aware of the kind of support materials that busy teachers need. Over the years, we have collected the mathematical problems that appear in this book, and have shared many of them with our peer of it is their promptings that have brought about the publishing of this collection. The problems that appear in this book will add flavour and interest to a mathematics programme. The will create discussion and debate and stimulate mathematical thought. It is our belief that a lidrer exposed to such problems as the ones in this book, will develop greater lowers to see a problems, investigate information and make decisions inside as well as outside of the classroom. Most of these problems do not have immediately obvious answers. The way are might well include group discussion, or time to think them over at school of at large.

What is different about this book?

In spite of the fact that the types of pr ve have published have existed for a long time, are enjoyed by children and are part of the curricula, it seems that not all teachers are using them. We think that of of the reasons for this is that they have not been have published this book in what we believe is a made available in a 'ready-to-u' 'ready-to-use' format: using large reating overhead transparencies, mainly limiting nd produing answers which focus on the step-by-step methods one problem to one pa which children are lik ve the problems. We are aware that there are more rter explanations of answers to some of the problems, but sophisticated and som answers in ways that we think children will best understand we have chosen to explain them.

How might you use this book?

Teachers can use these problems in a variety of ways. Some teachers have found it effective to give their students a problem at the end of a mathematics lesson as a starter discussion for the following day. Students are often sufficiently interested in the problems to discuss them at home. The most important thing for teachers to realise, is that if the problems are at the right level for their students, then they will not be solved immediately but will require some thought and possibly some discussion and debate. At the back of the book, there is a Brain Teaser section which consists of sixteen short mathematical problems, which can be solved quickly and used as warm ups to any lesson. In the middle of the book we have created a Brain Buster section which includes more difficult mathematical problems. You may use the problems which appear in this section as you wish. They could, for example, be used to extend more able students or to occupy fast finishers.

We hope that you and your students enjoy solving these problems.

Barry Brocas and Brenda Bicknell



□Brain Boring! □Easy on the Brain! □Brain Bending! □Super Dooper Brain Bending!

A Line of Stones

One hundred stones are placed in a line with a one metre gap between each stone. There is a basket at the end of the line that is one metre away from the first stone. Emily starts at the basket and aims to pick up each stone, one at a time, and place each one in the basket.

- **1.** What distance does she travel to pick up and place one stone in the basket?
- **2.** What distance does she travel to pick up and place two stones in the basket?
- **3.** What distance does she travel to pick up and place three stones in the basket?
- 4. What distance does she travel to pick up and place four stones in the basket?
- 5. Can you see a pattern emerging? Can you use the pattern to work out the distance that Emily will have to travel to pick the one hundred stones and place then the basket?




metres



metres

metres



Hint: drawing a time-line may help you work out the answers to the first four questions.



Answer ▶

A Line of Stones

- ✓ Students should look for patterns to solve this problem.
- 1. The distance to the first stone and back to the basket is two metres.
- 2. The distance to the second stone and back to the basket is four metres.
- 3. The distance to the third stone and back to the basket is six metres.
- 4. The distance to the fourth stone and back to the basket is eight metres
- 5. The distance increases by two metres each time an extra stone is picked up and placed in the basket. So the arm ver is 200 metres.



@ . II - -



Brain Bender 5

How do you rate this Brain Bender?

□Brain Boring! □Easy on the Brain! □Brain Bending! □Super Dooper Brain Bending!

The Broken Vase

Four girls were having a pillow fight in the lounge when one of the girls broke a vase. Aunty Clare was a witness to the accident. Derryn's mother walked in and questioned the four girls. This is what they said:

Alana said,

"Derryn did it."

Alinsleigh said,

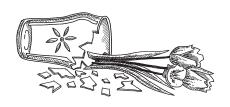
"I didn't do it."

Derryn said,

"Miriam did it."

Miriam said,

"Derryn lied when she said I did it."



Derryn's mother asked Aunty Clare to say who had broken the vase, anty Clare always tells the truth but wouldn't say who had broken the vase.

Aunty Clare replied, "Only one of the four girls is lying."

Who broke the vase?

Derryn

	_				
1 1	\neg	_			
		$\boldsymbol{\mathcal{L}}$	rı	r٦	ZΥ
		٠.		١ ١	/

■Miriam

]Ainsleigh

ASSUMPTION: Ainsleigh is lying

Broke the vase

Alana	
Ainsleigh	
Miriam	

ASSUMPTION: Miriam is lying
, ,

	Broke the vase
Derryn	
Alana	
Ainsleigh	
Miriam	

ASSUMPTION: Alana is lying

	Broke the vase
Derryn	
Alana	
Ainsleigh	
Miriam	

ASSUMPTION: Derryn is lying

	Broke the vase
Derryn	
Alana	
Ainsleigh	
Miriam	

assume that Alana is lying, then Ainsleigh is lying, and so on. Use the grids to help you check your assumptions. Hint: Make Jour assumptions and check to see which assumption matches the information given. For example, first



Answer ▶

The Broken Vase

 \checkmark Students should make assumptions and check their reasonableness to solve this problem.

When students assume that Derryn is lying, they should arrive at the answer that **Derryn broke the vase.**

